

23 February 2024

Company Announcements Platform ASX Limited 20 Bridge Street SYDNEY NSW 2000

Dear Sir / Madam

Investor Presentation – BMO 2024 Global Metals, Mining & Critical Minerals Conference

In accordance with Gold Road Resource Limited's Continuous Disclosure Policy, enclosed is a copy of the Investor Presentation which is being released to the ASX Market Announcements Platform ahead of the upcoming investor briefings at the BMO Global Metals, Mining & Critical Minerals Conference.

This release has been authorised by the Managing Director & CEO.

Yours faithfully

Gold Road Resources Limited

Keely Woodward

Joint Company Secretary

ASX Code GOR

ABN 13 109 289 527

COMPANY DIRECTORS

.....

Tim Netscher

Chairman

Duncan Gibbs

Managing Director & CEO

Brian Levet

Non-Executive Director

Maree Arnason

Non-Executive Director

Denise McComish

Non-Executive Director

Julie Jones

General Counsel & Joint Company Secretary

Keely Woodward

Joint Company Secretary

CONTACT DETAILS

Principal & Registered Office Level 2, 26 Colin St West Perth WA 6005

www.goldroad.com.au perth@goldroad.com.au

T +61 8 9200 1600 F +61 8 6169 0784



For further information, please visit www.goldroad.com.au or contact:

Gold Road Resources

Duncan Hughes
General Manager – Corporate Development & Investor Relations

Tel: +61 8 9200 1600

Media Enquiries

Peter Klinger, Cannings Purple pklinger@canningspurple.com.au

Tel: +61 411 251 540

FEBRUARY 2024



BMO CONFERENCE



SUSTAINABLE PRODUCTION & GROWTH

Duncan Gibbs - Managing Director & CEO

DISCLAIMER IMPORTANT NOTICES

Nature of this document: The purpose of this presentation is to provide general information about Gold Road Resources Limited (the 'Company'). Unless otherwise stated herein, the information in this presentation is based on the Company's own information and estimates. In attending this presentation or viewing this document you agree to be bound by the following terms and conditions. This document has been prepared by the Company. Information in this document should be read in conjunction with other announcements made by the Company to the Australian Securities Exchange and available at www.goldroad.com.au or <a href="https://www.

Not an offer: This presentation is for information purposes only and does not constitute or form any part of any offer or invitation to sell or issue, or any solicitation of any offer to purchase or subscribe for, any securities in the Company in any jurisdiction. This presentation and its contents must not be distributed, transmitted or viewed by any person in any jurisdiction where the distribution, transmission or viewing of this document would be unlawful under the securities or other laws of that or any other jurisdiction.

Not financial product advice: This presentation does not take into account the individual investment objectives, financial situation and particular needs of each of the Company's Shareholders. You may wish to seek independent financial and taxation advice before making any decision in respect of this presentation. Neither the Company nor any of its related bodies corporate is licensed to provide financial product advice in respect of the Company's securities or any other financial products.

Forward-looking statements: Certain statements in the presentation are or may be "forward-looking statements" and represent the Company's intentions, projections, expectations or beliefs concerning, among other things, future operating and exploration results or the Company's future performance. These forward looking statements speak, and the presentation generally speaks, only at the date hereof. The projections, estimates and beliefs contained in such forward looking statements necessarily involve known and unknown risks and uncertainties, and are necessarily based on assumptions, which may cause the Company's actual performance, results and achievements in future periods to differ materially from any express or implied estimates or projections. Accordingly, readers are cautioned not to place undue reliance on forward looking statements. Relevant factors which may affect the Company's actual performance, results and achievements include changes in commodity price, foreign exchange fluctuations and general economic conditions, increased costs and demand for production inputs, the speculative nature of exploration and project development, diminishing quantities or grades of reserves, political and social risks, changes to laws and regulations, environmental conditions, and recruitment and retention of personnel.

Disclaimer: No representation or warranty, express or implied, is made by the Company that the material contained in this presentation will be achieved or prove to be correct. Except for statutory liability which cannot be excluded, each of the Company, its directors, officers, employees, advisers and agents expressly disclaims any responsibility for the accuracy, fairness, sufficiency or completeness of the material contained in this presentation, or any opinions or beliefs contained in this document, and excludes all liability whatsoever (including in negligence) for any loss or damage which may be suffered by any person as a consequence of any information in this presentation or any error or omission there from. The Company is under no obligation to update or keep current the information contained in this presentation or to correct any inaccuracy or omission which may become apparent, or to furnish any person with any further information. Any opinions expressed in the presentation are subject to change without notice.

Unverified information: This presentation may contain information (including information derived from publicly available sources) that has not been independently verified by the Company.



Delivering Sustainable Value

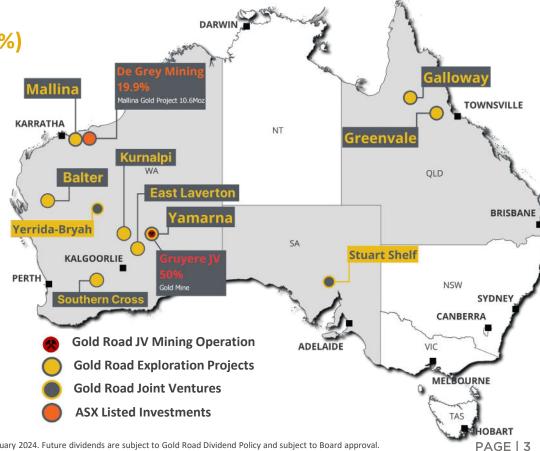
Gruyere: A World Class Gold Mine (50%)

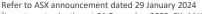
- Simple Open Pit & CIL processing
- Hedge-free gold sales

Strong Growth Portfolio

- Strategic investments valued at A\$465M (US\$302M)¹
- Large Australian greenfields exploration

Consistent Dividend Payer²
Strong Balance Sheet & Debt Free³





¹Investment valuation at 31 December 2023. FX: 1AUD – 0.65USD

²Refer to ASX announcements dated 16 September 2020, 28 August 2023 & 23 February 2024. Future dividends are subject to Gold Road Dividend Policy and subject to Board approval. ³Gold Road held A\$144M on 31 December 2023 and is debt free with a fully undrawn RCF of up to A\$150M available

2023 HIGHLIGHTS










Debt Free - Cash of A\$144M (US\$94M)¹





ow Jones Sustainability Index Member





Refer to ASX announcement dated 29 January 2024

¹Cash (as at 31 December 2023) excludes bullion and dore. ²Lost Time Injury Frequency Rate (LTIFR) over 12 months for Gruyere and Gold Road at 31 December 2023

³ As at 31 December 2023 FX: 1AUD = 0.65USD



^{*100%} basis. *Gold Road Attributable AISC

Gold Road Financial Results 2023

Record Annual Performance

Gold Road: Record Production & Sales*

- Attributable Production of 160,992 ounces
- Attributable AISC of A\$1,662/oz (US\$1,080/oz)
- Gold Sales of 161,472 ounces
- Average sales price of A\$2,924/oz (\$US\$1,901/oz)

Gold Road: 2023 Financial Highlights*

- Record Free Cash Flow of A\$140 million (US\$91M)
- Cash Balance of A\$144 million (US\$94M)
- Record EBITDA of A\$250 million (US\$163M)
- Record NPAT of A\$116 million (US\$75M)
- Fully franked dividend of 2.2c for the year

Gruyere (100%)	Unit	CY2023	CY2022	CY2021
Ore milled	kt	9,386	8,865	8,439
Head Grade	g/t	1.15	1.20	1.01
Recovery	%	92.6	91.7	90.5
Gold Produced	oz	321,984	314,647	246,529
Gold Road **				
Gold Sold	oz	161,472	156,426	124,335
Average Sales	A\$/oz	2,924	2,448	2,210
Price	US\$/oz	1,901	1,591	1,437
Cash Cost	A\$/oz	959	948	892
	US\$/oz	623	616	580
All-in Sustaining	A\$/oz	1,662	1,447	1,558
Costs	US\$/oz	1,080	941	1,013

Gruyere Guidance for 2024

2024 Production & Cost Guidance

Gruyere Gold Production Guidance

- Mining of ore and waste to increase through 2024
- Labour the priority for MACA and key for delivery
- Pebble Crusher installed and operating

AISC Guidance Increase with Increased Material Movement

- Increased waste movement.
- Tailings Storage Facility raise to be completed
- AISC guided in light of 2024 cost and labour environment





2024 Attributable AISC Guidance

US\$1,235 - US\$1,335/oz A\$1,900 - A\$2,050/oz



Gruyere JV

A Strong Resource & Reserve Base

Golden Highway

Preparation for mining in 2026

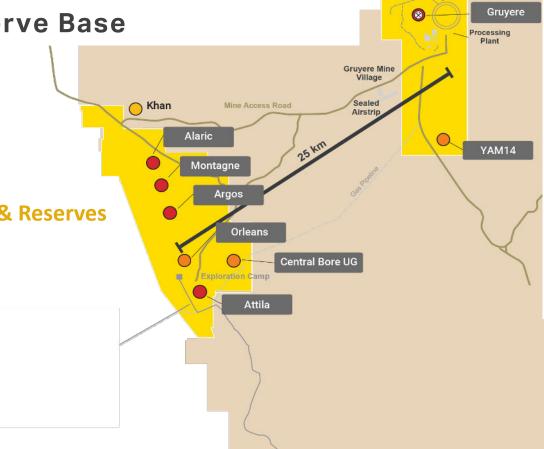
Oxide ore and alternative ore source

Total Gold Road Attributable Resources & Reserves

Ore Reserve: 1.83 Moz

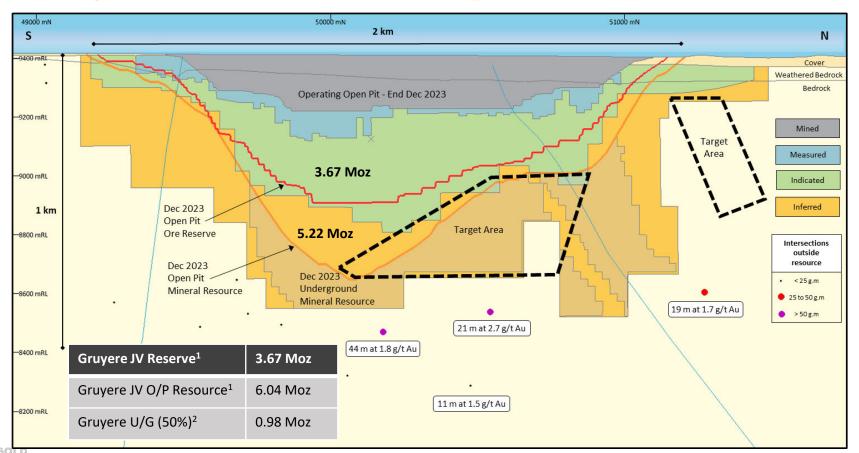
Mineral Resource: 4.50 Moz

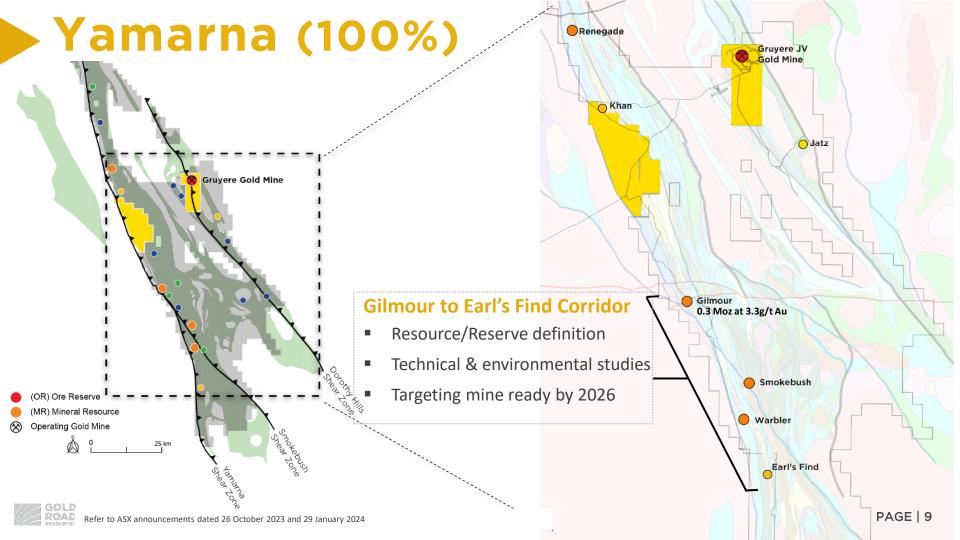
Gruyere JV Reserve ¹	3.67 Moz
Gruyere JV O/P Resource ¹	6.04 Moz
Gruyere U/G (50%) ²	0.98 Moz





Gruyere Growth Options





Greenfields Exploration Portfolio

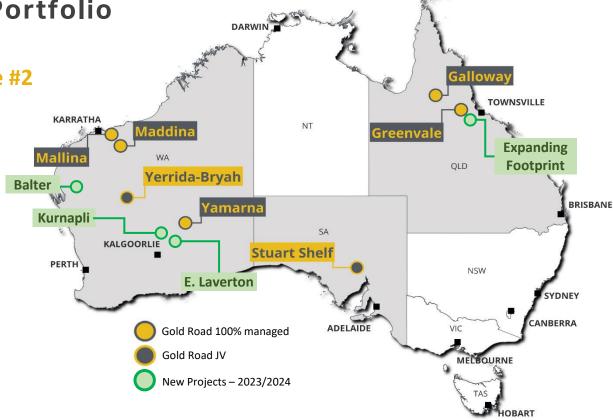
A Growing National Portfolio

Diverse Portfolio Targeting Mine #2

- ~17,500 km² of managed tenure
- ~7,600 km² of free carried JVs
- 2024 budget ~A\$30M (~US\$20M)

Key Drilling Targets for 2024

- Greenvale RC & Diamond
- Mallina –RC & Diamond
- Balter RC
- Yamarna Regional –RC & Diamond



Exploration has the potential to create the greatest value at the lowest cost.



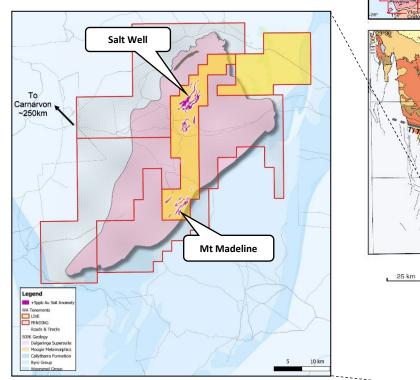
FX: 1AUD - 0.65USD.

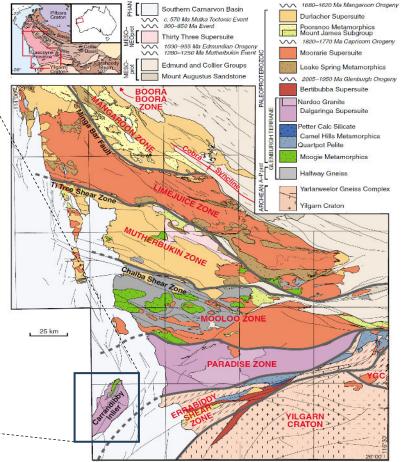
Mallina (100%)

A Hemi Style Target Hemi Mallina 10.5Moz Au 307koz Au MALRC00011: 3 m at 8.38 g/t from 164 m MALRC00042: 2 m at 3.25 g/t from 238 m MALRC00009D: 0.31 m at 39.90 g/t Au from 346.81 m Withnell 795koz Au Toweranna 524koz Au Gold Deposits Geology East Pilbara Granite-Greenstone Terrane ShearZones Fortescue Group "Hemi Style" intrusive corridor **GOR Tenements** Granitoid Granitoid (Sisters Supersuite) Mafic Volcanics & Sediments 0 20 km Mallina Formation West Pilbara Granite-Greenstone Terrane

Balter (100%)

Underexplored Region in WA





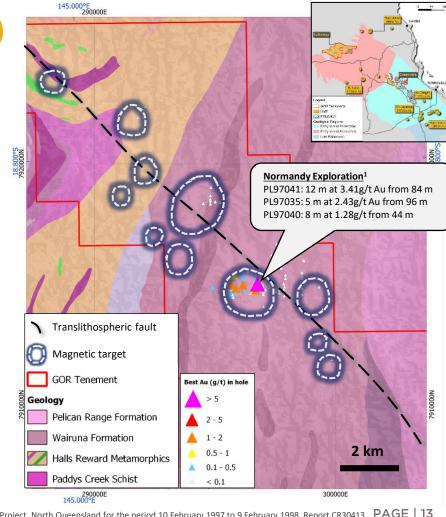


Greenvale (100%)

Intrusion Related Gold System







Delivering Shareholder Value





Strong business, balance sheet and sustainability performance

Life



Current Mine Life to 2032





Strong Exploration potential Strategic M&A

Shareholder Returns



Consistent dividend payer
Strong free cash flow
Listed investments at market
value of A\$465M (US\$302M)*



INVESTOR RELATIONS ENQUIRIES



Appendices

Mineral Resources & Ore Reserves Tables Corporate Profile, GJV, Golden Highway & Strategy **Exploration Slides**



COMPETENT PERSONS STATEMENT

Exploration Results

The information in this report which relates to Exploration Results is based on information compiled by, James Davis Exploration Manager – Discovery. Mr Davis is an employee of Gold Road, and a Member of the Australasian Institute of Geoscientists (MAIG 7764). Mr Davis is a shareholder and a holder of Gold Road Performance Rights.

Mr Davis has sufficient experience that is relevant to the style of mineralisation and type of deposit under consideration and to the activity being undertaken to qualify as a Competent Person as defined in the 2012 Edition of the "Australasian Code for Reporting of Exploration Results, Mineral Resources and Ore Reserves". Mr Davis consents to the inclusion in the report of the matters based on this information in the form and context in which it appears.

Mineral Resources

The information in this report that relates to the Mineral Resource estimation for the Gruyere, Attila, Argos, Montagne and Alaric Open Pits is based on information compiled by Mr Richard Tully. Mr Tully is an employee of Gold Fields Australia and is a Member of the Australian Institute of Mining and Metallurgy (MAuslMM 992513) and a Member of the Australian Institute of Geoscientists (MAIG 2716).

Mr John Donaldson, Principal Resource Geologist for Gold Road has endorsed the Open Pit Mineral Resource estimates for Gruyere, Attila, Argos, Montagne and Alaric on behalf of Gold Road. Mr Donaldson is an employee of Gold Road and a Member of the Australian Institute of Geoscientists and a Registered Professional Geoscientist (MAIG RPGeo Mining 10147). Mr Donaldson is a shareholder and a holder of Performance Rights.

The information in this report that relates to the Mineral Resource estimation for Gruyere and Central Bore Underground, and the Orleans, YAM14, Renegade, Gilmour, Smokebush and Warbler Open Pits is based on information compiled by Mr John Donaldson, Principal Resource Geologist for Gold Road

Messrs Tully and Donaldson have sufficient experience that is relevant to the style of mineralisation and type of deposit under consideration and to the activity being undertaken to qualify as Competent Persons as defined in the 2012 Edition of the "Australasian Code for Reporting of Exploration Results, Mineral Resources and Ore Reserves". Messrs Tully and Donaldson consent to the inclusion in the report of the matters based on this information in the form and context in which it appears.

Ore Reserves

The information in this report that relates to the Ore Reserve estimation for Gruyere, Attila, Montagne, Argos and Alaric is based on information compiled by Mr Sawan Prehar. Mr Prehar is an employee of Gold Fields Australia and a Member of the Australasian Institute of Mining and Metallurgy (MAusIMM 3111441).

Mr Jeff Dang, Manager - Mining and Corporate Development for Gold Road has endorsed the Ore Reserve estimation for Gruyere on behalf of Gold Road. Mr Dang is an employee of Gold Road and is a Member of the Australasian Institute of Mining and Metallurgy (MAusIMM 307499). Mr Dang is a holder of Performance Rights.

Messrs Prehar and Dang have sufficient experience that is relevant to the style of mineralisation and type of deposits under consideration and to the activity currently being undertaken to qualify as a Competent Person as defined in the 2012 Edition of the 'Australasian Code for Reporting of Exploration Results, Mineral Resources and Ore Reserves'. Messrs Prehar and Dang consent to the inclusion in this announcement of the matters based on this information in the form and context in which it appears.

New Information or Data

Gold Road confirms that it is not aware of any new information or data that materially affects the information included in the original market announcements and, in the case of estimates of Mineral Resources and Ore Reserves that all material assumptions and technical parameters underpinning the estimates in the relevant market announcement continue to apply and have not materially changed.

The Company confirms that the form and context in which the Competent Person's findings are presented have not materially changed from the original market announcement.

GJV MINERAL RESOURCE TABLE

31 DECEMBER 2023

	Gruyere Project Joint Venture - 100% basis			Gold Road Attributable		
Project Name / Category	Tonnes (Mt)	Grade (g/t Au)	Contained Metal (Moz Au)	Tonnes (Mt)	Grade (g/t Au)	Contained Metal (Moz Au)
Gruyere JV Mineral Resources						
Gruyere OP Total	123.12	1.32	5.22	61.56	1.32	2.61
Measured	20.32	1.11	0.72	10.16	1.11	0.36
Indicated	82.86	1.35	3.60	41.43	1.35	1.80
Measured and Indicated	103.18	1.30	4.33	51.59	1.30	2.16
Inferred	19.94	1.40	0.90	9.97	1.40	0.45
Golden Highway + YAM14 OP Total	15.51	1.43	0.71	7.76	1.43	0.36
Measured	-	-	-	-	-	-
Indicated	10.13	1.50	0.49	5.07	1.50	0.24
Measured and Indicated	10.13	1.50	0.49	5.07	1.50	0.24
Inferred	5.38	1.30	0.23	2.69	1.30	0.11
Central Bore UG	0.24	13.05	0.10	0.12	13.05	0.05
Measured	-	-	-	-	-	-
Indicated	-	-	-	-	-	-
Measured and Indicated	-	-	-	-	-	-
Inferred	0.24	13.05	0.10	0.12	13.05	0.05
Total Gruyere JV	138.87	1.35	6.04	69.44	1.35	3.02

GRUYERE UNDERGROUND RESOURCE

31 DECEMBER 2023

	Gold Road Attributable		
Project Name / Category	Tonnes	Grade	Contained Metal
1 Tojeot Namic / Outegory		(g/t Au)	(Moz Au)
Gruyere Underground Mineral Resource – Gold Road Attributable			
Inferred	21.60	1.41	0.98
Total Gruyere Underground	21.60	1.41	0.98

GOLD ROAD 100% YAMARNA RESOURCE TABLE 31 DECEMBER 2023

		Gold Road Attributable				
Project Name / Cotogony	Tonnes	Grade	Contained Metal			
Project Name / Category	(Mt)	(g/t Au)	(Moz Au)			
Renegade	1.86	1.13	0.07			
Inferred	1.86	1.13	0.07			
Gilmour OP	2.29	2.80	0.21			
Measured	-	-	-			
Indicated	0.59	6.78	0.13			
Measured and Indicated	0.59	6.78	0.13			
Inferred	1.70	1.42	0.08			
Gilmour UG	0.59	5.14	0.10			
Measured	-	-	-			
Indicated	0.06	4.17	0.01			
Measured and Indicated	0.06	4.17	0.01			
Inferred	0.53	5.25	0.09			
Smokebush	1.09	2.61	0.09			
Inferred	1.09	2.61	0.09			
Warbler	0.62	2.14	0.04			
Inferred	0.62	2.14	0.04			
Total Gold Road 100% Owned	6.45	2.44	0.51			
Measured	-	-	-			
Indicated	0.65	6.55	0.14			
Measured and Indicated	0.65	6.55	0.14			
Inferred	5.80	1.98	0.37			
Total Gold Road Attributable (50% & 100% owned)	97.49	1.44	4.50			
Measured	10.16	1.11	0.36			
Indicated	47.15	1.44	2.18			
Measured and Indicated	57.31	1.38	2.54			
Inferred	40.18	1.52	1.96			

GJV ORE RESERVE TABLE

31 DECEMBER 2023

	Gruyere Pr	oject Joint Venture –	100% Basis	Gold Road Attributable		
Project Name / Category	Tonnes (Mt)	Grade (g/t Au)	Contained Metal (Moz Au)	Tonnes (Mt)	Grade (g/t Au)	Contained Metal (Moz Au)
Gruyere OP Total	84.52	1.24	3.38	42.26	1.24	1.69
Proved	20.26	1.07	0.70	10.13	1.07	0.35
Probable	64.26	1.30	2.68	32.13	1.30	1.34
Golden Highway Total	6.96	1.29	0.29	3.48	1.29	0.14
Proved	-	-	-	-	-	-
Probable	6.96	1.29	0.29	3.48	1.29	0.14
Total Gruyere JV	91.48	1.25	3.67	45.74	1.25	1.83
Proved	20.26	1.07	0.70	10.13	1.07	0.35
Probable	71.22	1.30	2.97	35.61	1.30	1.48



MINERAL RESOURCE & ORE RESERVE

NOTES

Mineral Resource Notes:

- All Mineral Resources are completed in accordance with the JORC Code 2012 Edition
- All figures are rounded to reflect appropriate levels of confidence. Apparent differences may occur due to rounding
- Mineral Resources are inclusive of Ore Reserves. Gruyere Measured category includes Surface Stockpiles (5.55 Mt at 0.71 g/t Au for 0.13 Moz). Mineral Resources are depleted for mining
- The Gruyere JV is a 50:50 joint venture between Gold Road and Gruyere Mining Company Pty Ltd, a wholly owned Australian subsidiary of Gold Fields Ltd. Figures are reported on a 100% basis unless otherwise specified, 50% is attributable to Gold Road. Gold Road's 50% attributable Mineral Resource for Gruyere Underground is reported independently of the Gruyere JV
- The Gruyere and Golden Highway Open Pit Mineral Resources are reported between 0.47 to 0.58 (oxide) and 0.50 to 0.61 (fresh) g/t Au cut-off grade. The Orleans and YAM14 Open Pit Mineral Resources are reported at 0.4 g/t Au cut-off grade. The Renegade, Gilmour, Smokebush and Warbler Mineral Resource are reported at 0.5 g/t Au cut-off grade. Cut-off grades allow for processing costs, recovery and haulage to the Gruyere Mill
- The Gruyere Open Pit Mineral Resource is constrained within a A\$2,300 per ounce optimised pit shell. The Golden Highway, Orleans and YAM14 Open Pit Mineral Resources are constrained within A\$2,000 per ounce optimised pit shells. The Renegade, Gilmour, Smokebush and Warbler Open Pit Mineral Resources are constrained within A\$2,200 per ounce optimised pit shells. Gold prices are derived from mining, processing and geotechnical parameters from the Golden Highway PFS, the Gruyere FS and current Gruyere JV operational cost data
- The Underground Mineral Resource at Gruyere was evaluated by Gold Road on the same geology model used to estimate the December 2023 Open Pit Mineral Resource. The model was evaluated exclusively below the A\$2,300 per ounce pit optimisation shell utilised to constrain the Open Pit Mineral Resource and is reported as 100% in the Inferred category
- The Underground Mineral Resource at Gruyere is constrained by Mineable Shape Optimiser (MSO) shapes of dimensions consistent with underground mass mining. The MSO shapes are optimised at cut-off grades based on benchmarked mining costs, current Gruyere operating costs and processing recoveries at a A\$2,000 per ounce gold price
- Underground Mineral Resources at Gruyere considered appropriate for potential mass mining exploitation in the Central Zone are constrained within MSO shapes of 25 metre minimum mining width in a transverse orientation and 25 metre sub-level interval, and are optimised to a cut-off grade of 1.0 g/t Au
- Underground Mineral Resources at Gruyere considered appropriate for potential mass mining exploitation in the Northern Zone are constrained within MSO shapes of 5 metre minimum mining width in longitudinal orientation and 25 metre sub-level interval and are optimised to a cut-off grade of 1.5 g/t Au
- Underground Mineral Resources at Central Bore are constrained by a 1.5 metre minimum stope width that are optimised to a 3.5 g/t Au cut-off reflective of a A\$1,850 per ounce gold price
- Underground Mineral Resources at Gilmour are constrained by an area defined by a 2 metre minimum stope width and a 3.0 g/t Au cut-off reflective of a A\$2,200 per ounce gold price
- Underground Mineral Resources are reported with diluted tonnages and grades based on minimum stope widths

Ore Reserve Notes:

- All Ore Reserves are completed in accordance with the 2012 JORC Code Edition
- All figures are rounded to reflect appropriate levels of confidence. Apparent differences may occur due to rounding.
- The Gruyere JV is a 50:50 joint venture between Gold Road and Gruyere Mining Company Pty Limited, a wholly owned Australian subsidiary of Gold Fields Ltd. Figures are reported on a 100% basis unless otherwise specified, 50% is attributable to Gold Road
- Gold Road holds an uncapped 1.5% net smelter return royalty on Gold Fields' share of production from the Gruyere JV once total gold production exceeds 2 million ounces
- The pit design for reporting the Gruyere Ore Reserve is derived from mining, processing and geotechnical parameters as defined by operational studies, FS and PFS level studies completed between 2019 and 2023 and the 2016 FS. The Ore Reserve is reported using the 2023 Mineral Resource model constrained within the pit design (which is derived from a A\$1,575 per ounce optimisation) and with Ore Reserves reported at A\$2,000 per ounce gold price
- The Ore Reserve for the Golden Highway Deposits which include Attila, Argos, Montagne, and Alaric is constrained within a A\$2,000 per ounce mine design derived from mining, processing and geotechnical parameters as defined by 2020 PFS and operational studies
- The Ore Reserve is evaluated using variable cut-off grades (fresh, transitional and oxide respectively): Gruyere 0.57, 0.54, 0.54 g/t Au. Attila 0.69, 0.62, 0.58 g/t Au. Argos 0.64, 0.64, 0.62 g/t Au. Montagne 0.67, 0.60, 0.59 g/t Au. Alaric 0.68, 0.68, 0.66 g/t Au
- Ore block tonnage dilution and mining recovery estimates: Gruyere 6% and 99%. Attila 21% and 99%. Argos 17% and 89%. Montagne 15% and 94%. Alaric 31% and 99% Gruyere Proved category includes Surface Stockpiles. Ore Reserves are depleted for mining

2023 Production Review

321,984 ounces¹ at AISC of A\$1,662/oz²

- Record gold production and plant throughput in 2023
- Increased total mining volumes but lower than planned ore mining
- Labour issues are being addressed by JV partners and mining contractor – but will take time to resolve
- Blending of low-grade stockpiles increased resulting in lower than expected head grade and production

161,472 ounces of gold sold at A\$2,924/oz²

- Unhedged production sold at strong spot gold price
- Bullion and dore held on 31 December increased slightly to 2,000 ounces (~\$6M)
- Free cash flow of \$140M generated in 2023

Operation (100% basis)	Unit	Dec 2023 Qtr	Sept 2023 Qtr	Jun 2023 Qtr	Mar 2023 Qtr	CY23#
Ore Mined	kt	1,737	2,209	2,024	2,156	8,126
Waste Mined	kt	8,970	6,611	5,689	5,733	27,004
Strip Ratio	w:o	5.17	2.99	2.81	2.66	3.32
Mined Grade	g/t	1.20	1.22	1.29	1.14	1.21
Ore milled	kt	2,213	2,382	2,323	2,468	9,386
Head Grade	g/t	1.11	1.16	1.19	1.15	1.15
Recovery	%	93.2	93.2	92.8	91.1	92.6
Gold Produced**	oz	74,659	88,668	76,053	82,604	321,984
Cost Summary (GOR)***						
Mining (Opex)	A\$/oz	172	189	238	265	217
Processing	A\$/oz	632	593	655	531	601
G&A	A\$/oz	137	115	121	98	117
GIC Movements	A\$/oz	44	72	(8)	13	32
By-product Credits	A\$/oz	(11)	(7)	(8)	(2)	(8)
Cash Cost	A\$/oz	975	963	999	905	959
Royalties, Refining, Other	A\$/oz	102	95	97	95	97
Rehabilitation*	A\$/oz	16	15	18	16	16
Sustaining Leases	A\$/oz	116	97	112	102	106
Mining (capitalised)	A\$/oz	551	329	249	211	332
Sustaining Capital	A\$/oz	214	182	145	71	152
All-in Sustaining Costs	A\$/oz	1,973	1,682	1,620	1,399	1,662
Growth Capital	A\$/oz	-	-	-	-	-
All-in Costs	A\$/oz	1,973	1,682	1,620	1,399	1,662

Sept 2023 Qtr

44.321

2.946

Jun 2023 Otr

38.297

2.931

CY23#

161.472

2.924

Mar 2023 Otr

41.818

2.764

Refer to ASX announcement dated 29 January 2024

Average Sales Price 1100% basis unless otherwise stated. #Gold Road operates on a calendar year basis

GOLD*Rehabilitation includes accretion and amortisation. ** Gold produced is after GIC adjustment

ROAD ***Cost per ounce reported against gold ounces produced during the quarter.

²Attributable to Gold Road. ⁺CAIC = Corporate all in costs. CAIC calculated as (AISC + growth capital + corporate costs + exploration costs)/ounces produced.

Sales (50% share)

Gold Sold

Unit

ΟZ

A\$/oz

Dec 2023 Otr

37.037

3.040

Corporate Profile

Board of Directors

Tim Netscher Non-Executive Chairman

Duncan Gibbs Managing Director & CEO

Brian Levet Non-Executive Director

Maree Arnason Non-Executive Director

Denise McComish Non-Executive Director

Key Management

John Mullumby Chief Financial Officer

Julie Jones General Counsel & Joint Company Secretary

Duncan Hughes General Manager – Corporate Development &

Investor Relations

Mark Lindsay General Manager – Discovery

Jessica Logan General Manager – People & Culture

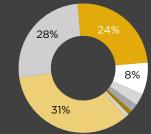
Sharon Goddard General Manager – External Relations



Capital Structure



Shareholders



Analysts

Argonaut Jefferies
Barrenjoey Macquarie
Bell Potter Ord Minnett

Canaccord RBC Euroz Hartlevs UBS

Moelis

BofAM

Goldman Sachs MST Retail

■ Australian Institutions

■ North American Institutions

■UK & European Institutions

Indices

ASX200 MSCI GDXJ DJSI GDX

JUX

31% Female Employees



Female Board Members

As at 31 December 2023. Cash & equivalents includes bullion & dore.

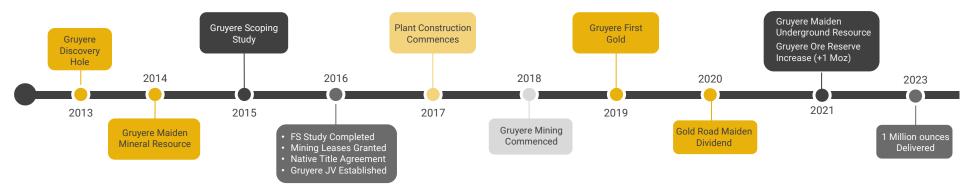
² As at 20 February 2024, based on A\$1 .40 per share

³ FX: 1AUD = US\$0.65

The Gruyere Joint Venture

- Tenements cover approximately 176 km²
- 50% Gold Fields (Manager & Operator) and 50% Gold Road
- Gold Road has significant influence within JV. Shared Management & Technical Committees
- Unanimous approval required of annual plan, life of mine plan, key contracts and capital expenditure
- Unincorporated JV: Each party receives 50% of gold production to independently sell on market or deliver into hedges
- Gold Road holds an uncapped 1.5% NSR on Gold Field's production when Gruyere production exceeds 2 million ounces

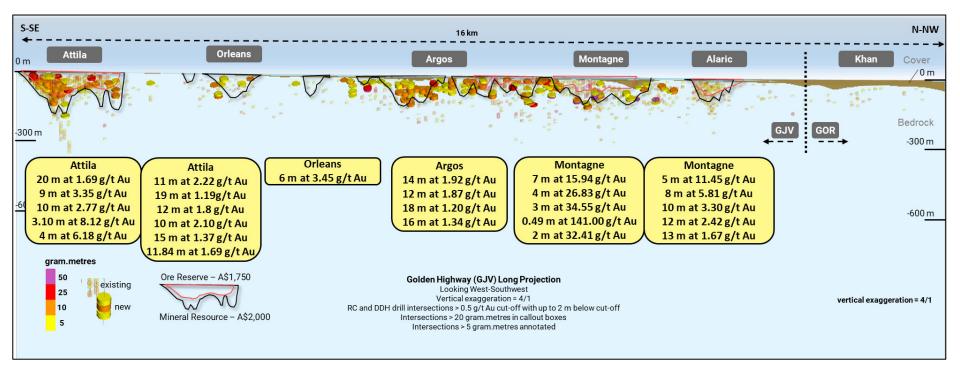
Gruyere Timeline





Golden Highway (Gold Road 50%)

Drilling Complete with Encouraging Results



Targeting first production in 2026



PAGE | 25



We care for the wellbeing of all



We act with integrit



We delive



We innovate to improve



We work as



Our Strategy

Discovery

Discover gold resources that transform the company

Build and maintain a project pipeline for growth

Gruyere

Deliver world class operating performance Grow margins and mine life

Corporate Development

Strategic M&A with Discipline Grow & Diversify production base Quality, low risk assets



ESG

Operate safely and care for our people, stakeholders & environment

Enhance Gold Road's reputation as a strong ESG performer

Dow Jones Sustainability Index member

Organisational Capability

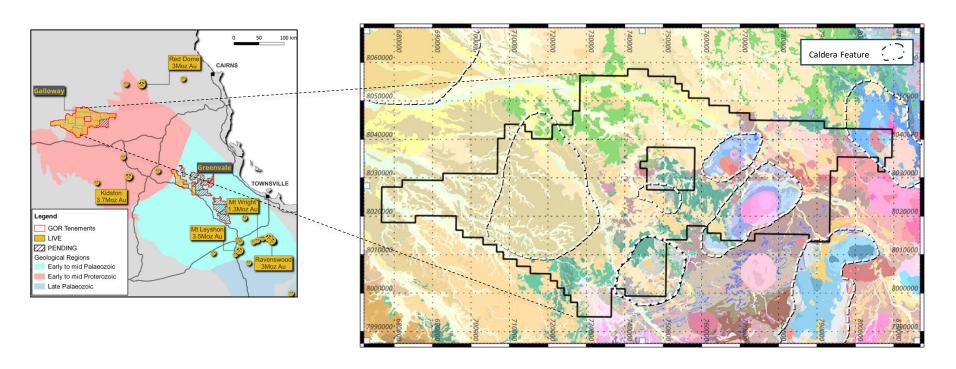
People and business systems to support the strategy

Capital management, strong liquid balance sheet, no hedging, cash flow for growth and returns



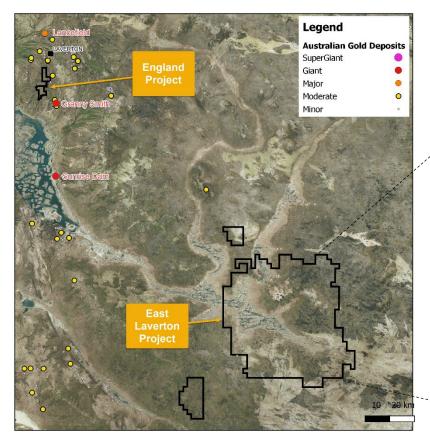
Galloway (100%)

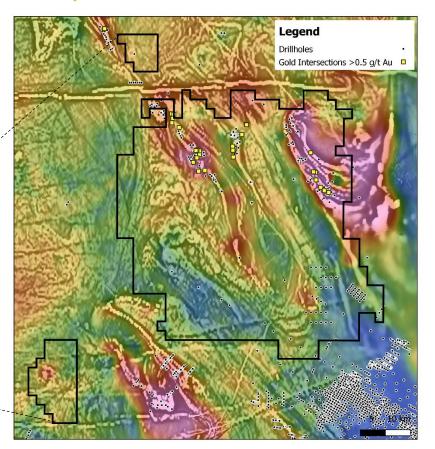
Belt Scale Opportunity in Northern Queensland





East Laverton (100%)







PAGE | 28