

MARCH 2023 QUARTERLY RESULTS

INVESTOR PRESENTATION

DISCLAIMER IMPORTANT NOTICES

Nature of this document: The purpose of this presentation is to provide general information about Gold Road Resources Limited (the 'Company'). Unless otherwise stated herein, the information in this presentation is based on the Company's own information and estimates. In attending this presentation or viewing this document you agree to be bound by the following terms and conditions. This document has been prepared by the Company. Information in this document should be read in conjunction with other announcements made by the Company to the Australian Securities Exchange and available at www.goldroad.com.au or www.asx.com.

Not an offer: This presentation is for information purposes only and does not constitute or form any part of any offer or invitation to sell or issue, or any solicitation of any offer to purchase or subscribe for, any securities in the Company in any jurisdiction. This presentation and its contents must not be distributed, transmitted or viewed by any person in any jurisdiction where the distribution, transmission or viewing of this document would be unlawful under the securities or other laws of that or any other jurisdiction.

Not financial product advice: This presentation does not take into account the individual investment objectives, financial situation and particular needs of each of the Company's Shareholders. You may wish to seek independent financial and taxation advice before making any decision in respect of this presentation. Neither the Company nor any of its related bodies corporate is licensed to provide financial product advice in respect of the Company's securities or any other financial products.

Forward-looking statements: Certain statements in the presentation are or may be "forward-looking statements" and represent the Company's intentions, projections, expectations or beliefs concerning, among other things, future operating and exploration results or the Company's future performance. These forward looking statements speak, and the presentation generally speaks, only at the date hereof. The projections, estimates and beliefs contained in such forward looking statements necessarily involve known and unknown risks and uncertainties, and are necessarily based on assumptions, which may cause the Company's actual performance, results and achievements in future periods to differ materially from any express or implied estimates or projections. Accordingly, readers are cautioned not to place undue reliance on forward looking statements. Relevant factors which may affect the Company's actual performance, results and achievements include changes in commodity price, foreign exchange fluctuations and general economic conditions, increased costs and demand for production inputs, the speculative nature of exploration and project development, diminishing quantities or grades of reserves, political and social risks, changes to laws and regulations, environmental conditions, and recruitment and retention of personnel.

Disclaimer: No representation or warranty, express or implied, is made by the Company that the material contained in this presentation will be achieved or prove to be correct. Except for statutory liability which cannot be excluded, each of the Company, its directors, officers, employees, advisers and agents expressly disclaims any responsibility for the accuracy, fairness, sufficiency or completeness of the material contained in this presentation, or any opinions or beliefs contained in this document, and excludes all liability whatsoever (including in negligence) for any loss or damage which may be suffered by any person as a consequence of any information in this presentation or any error or omission there from. The Company is under no obligation to update or keep current the information contained in this presentation or to correct any inaccuracy or omission which may become apparent, or to furnish any person with any further information. Any opinions expressed in the presentation are subject to change without notice.

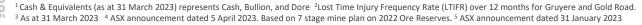
Unverified information: This presentation may contain information (including information derived from publicly available sources) that has not been independently verified by the Company.



MARCH QUARTER HIGHLIGHTS



*100% basis. *Gold Road Attributable AISC.



March Quarter Summary

Record Gold Revenue

- 82,604 ounces¹ at AISC of A\$1,399/oz²
 - On track to meet 2023 guidance
 - Grade and ounces to increase through the year
- 41,818 ounces of gold sold at A\$2,764/oz²
 - Unhedged production sold for record sales revenue of \$116M
 - Bullion and dore held at 31 March of 1,964 ounces (~A\$6M)
- Quarterly CAIC of A\$1,609/oz⁺

Operation (100% basis)	Unit	Mar 2023 Qtr	Dec 2022 Qtr	Sep 2022 Qtr	Jun 2022 Qtr	YTD#
Ore Mined	kt	2,156	2,468	2,140	2,672	2,156
Waste Mined	kt	5,733	5,809	7,111	6,753	5,733
Strip Ratio	w:o	2.66	2.35	3.32	2.53	2.66
Mined Grade	g/t	1.14	1.18	1.18	1.19	1.14
Ore milled	kt	2,468	2,131	2,179	2,412	2,468
Head Grade	g/t	1.15	1.18	1.26	1.22	1.15
Recovery	%	91.1	92.1	92.3	91.3	91.1
Gold Produced**	oz	82,604	74,201	83,635	85,676	82,604
Cost Summary (GOR)***						
Mining	A\$/oz	265	327	224	260	265
Processing	A\$/oz	531	740	611	541	531
G&A	A\$/oz	98	138	87	138	98
GIC Movements	A\$/oz	13	(106)	(8)	(98)	13
By-product Credits	A\$/oz	(2)	(5)	(3)	(3)	(2)
Cash Cost	A\$/oz	905	1,094	911	838	905
Royalties, Refining, Other	A\$/oz	95	86	77	91	95
Rehabilitation*	A\$/oz	16	16	13	15	16
Sustaining Leases	A\$/oz	102	111	93	86	102
Mining (capitalised)	A\$/oz	211	169	250	178	211
Sustaining Capital	A\$/oz	71	146	82	42	71
All-in Sustaining Costs	A\$/oz	1,399	1,622	1,426	1,250	1,399
Growth Capital All-in Costs	A\$/oz A\$/oz	- 1,399	- 1,622	- 1,426	- 1,250	1,399
	A9/02	1,377	1,022	1,420	1,230	1,077
Sales (50% share)	Unit	Mar 2023 Qtr	Dec 2022 Qtr	Sep 2022 Qtr	Jun 2022 Qtr	YTD [#]
Gold Sold	oz	41,818	37,295	39,525	44,526	41,818

2.476

2.380

2.496

¹100% basis unless otherwise stated. #Gold Road operates on a calendar year basis

SOLD *Rehabilitation includes accretion and amortisation. #Gold Road operates to a calendar financial year. ** Gold produced is after GIC adjustment

ROAD ***Cost per ounce reported against gold ounces produced during the quarter.

²Attributable to Gold Road. ⁺CAIC = Corporate all in costs. CAIC calculated as (AISC + growth capital + corporate costs + exploration costs)/ounces produced.

Average Sales Price

A\$/oz

2.764

2.764

Gruyere Outlook for 2023 2023 Guidance On Track: Growing Production

Grade and throughput increasing

- Grade lifting to circa 1.3 g/t Au
- Throughput guided to increase over 3 year outlook:
 - Availability and operational improvements
 - Installation of third pebble crusher in late 2023

AISC includes all capital expenditure

- Costs modelled in current inflationary environment
- Costs include installation of third pebble crusher for ~\$100 per ounce
- No additional growth capital anticipated at Gruyere Operations in 2023



2023 Calendar Year Production Guidance 340,000 - 370,000 ounces

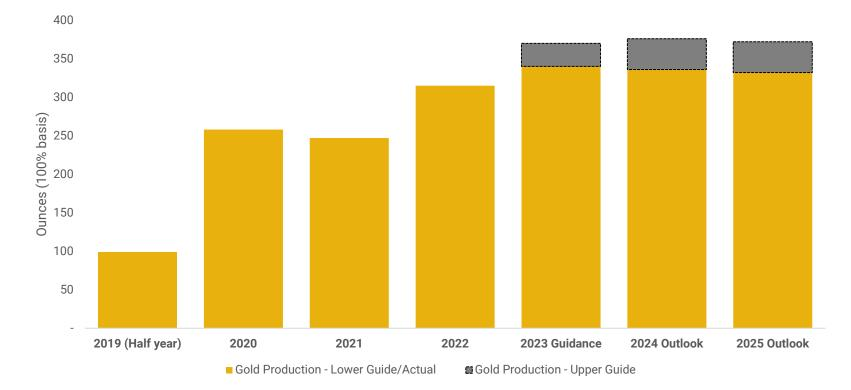


2023 Attributable AISC Guidance A\$1,540 - A\$1,660/oz



Gruyere 3 Year Outlook

Sustainable ~350 koz Annual Production to 2032

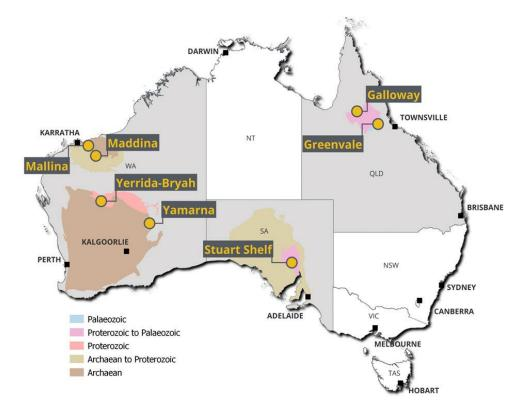




Exploration

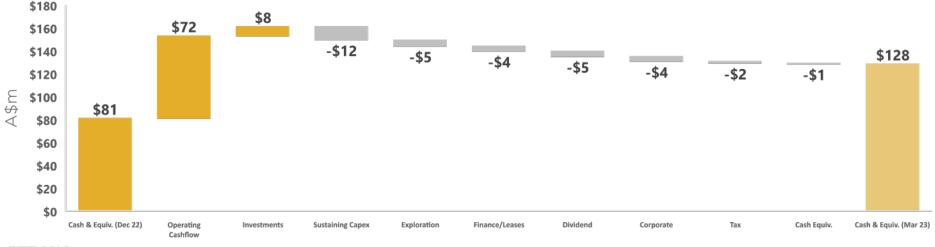
>19,000 km² of Australian Exploration Tenure

- Golden Highway (Gruyere JV)
 - Ore reserve definition drilling underway
- Yamarna (100%)
 - Gallagher drilling delivers 7m at 3.4 g/t Au
 - June Qtr priority targets Hopwood and Jatz
- Mallina (100%)
 - Drilling to commence in June Qtr
- Greenvale & Galloway (100%)
 - Applications granted, Heritage approval
 - Field work to commence in June Qtr



March Quarter Financial Summary Record Free Cash Flow

- Cash and equivalents substantially increased to A\$127.9M at 31 March 2023¹
- Listed Investments valued at ~A\$480M on 31 March 2023²
- Record free cash flow generated of A\$44.2M during the quarter. Free cash flow is stated before payment dividends and sale of investments
- Debt free with A\$150M undrawn facility.





MARCH QUARTER SUMMARY

Growing Production



Delivering to 2023 guidance 3-year outlook of ~350 kozpa from Gruyere Mine life re-affirmed to at least 2032



Strategic investment portfolio with market value ~\$480M*

Prospective Greenfields exploration portfolio

A Strong Business

Ca \$1

Record free cash flow of \$44.2M Cash & equivalents growth to \$127.9M



INVESTOR RELATIONS ENQUIRIES

Duncan Hughes: General Manager – Corporate Development & Investor Relations Tel: +61 8 9200 1600 | duncan.hughes@goldroad.com.au

*Market Value of \$480.5 million as at 31 March 2023 PAGE | 9 Valued at closing prices on 31 March 2023, the last day of ASX trading in the quarter

APPENDICES

- Competent Persons Statements
- Mineral Resource Statement
- Ore Reserve Statement





COMPETENT PERSONS STATEMENT

Exploration Results

The information in this report which relates to Exploration Results is based on information compiled by Mr Andrew Tyrrell, General Manager – Discovery. Mr Tyrrell is an employee of Gold Road, and a Member of the Australasian Institute of Geoscientists (MAIG 7785). Mr Tyrrell is a shareholder and a holder of Gold Road Performance Rights.

Mr Tyrrell has sufficient experience that is relevant to the style of mineralisation and type of deposit under consideration and to the activity being undertaken to qualify as a Competent Person as defined in the 2012 Edition of the "Australasian Code for Reporting of Exploration Results, Mineral Resources and Ore Reserves". Mr Tyrrell consents to the inclusion in the report of the matters based on this information in the form and context in which it appears.

Mineral Resources

The information in this report that relates to the Mineral Resource estimation for the Gruyere, Attila, Argos, Montagne and Alaric Open Pits is based on information compiled by Mr Mark Roux. Mr Roux is a consultant for RSC and a former employee of Gold Fields Australia, and is a Member of the Australasian Institute of Mining and Metallurgy (MAusIMM 324099).

Mr John Donaldson, Principal Resource Geologist for Gold Road has endorsed the Open Pit Mineral Resource estimates for Gruyere, Attila, Argos, Montagne and Alaric on behalf of Gold Road. Mr Donaldson is an employee of Gold Road and a Member of the Australian Institute of Geoscientists and a Registered Professional Geoscientist (MAIG RPGeo Mining 10147). Mr Donaldson is a shareholder and a holder of Performance Rights.

The information in this report that relates to the Mineral Resource estimation for Gruyere and Central Bore Underground, and the Orleans, YAM14, Renegade, Gilmour, Smokebush and Warbler Open Pits is based on information compiled by Mr John Donaldson, Principal Resource Geologist for Gold Road

Mr Roux and Mr Donaldson have sufficient experience that is relevant to the style of mineralisation and type of deposit under consideration and to the activity being undertaken to qualify as Competent Persons as defined in the 2012 Edition of the "Australasian Code for Reporting of Exploration Results, Mineral Resources and Ore Reserves". Mr Roux and Mr Donaldson consent to the inclusion in the report of the matters based on this information in the form and context in which it appears.

Ore Reserves

The information in this report that relates to the Ore Reserve estimation for Gruyere, Attila, Montagne, Argos, and Alaric is based on information compiled by Mr Neil Morriss. Mr Morriss is an employee of Gold Fields Australia and a Member of the Australasian Institute of Mining and Metallurgy (MAusIMM 208320). Mr Jeff Dang, Manager - Mining and Corporate Development for Gold Road has endorsed the Ore Reserve estimation for Gruyere on behalf of Gold Road.

Mr Dang is an employee of Gold Road and is a Member and a Chartered Professional of the Australasian Institute of Mining and Metallurgy (MAusIMM 307499). Mr Dang is a holder of Performance Rights.

Messrs Morriss and Dang have sufficient experience that is relevant to the style of mineralisation and type of deposits under consideration and to the activity currently being undertaken to qualify as a Competent Person as defined in the 2012 Edition of the 'Australasian Code for Reporting of Exploration Results, Mineral Resources and Ore Reserves'. Messrs Morriss and Dang consent to the inclusion in this announcement of the matters based on this information in the form and context in which it appears.

New Information or Data

Gold Road confirms that it is not aware of any new information or data that materially affects the information included in the original market announcements and, in the case of estimates of Mineral Resources and Ore Reserves that all material assumptions and technical parameters underpinning the estimates in the relevant market announcement continue to apply and have not materially changed.

The Company confirms that the form and context in which the Competent Person's findings are presented have not materially changed from the original market announcement.

GJV MINERAL RESOURCE TABLE 31 DECEMBER 2022

	Gruyere Pr	Gruyere Project Joint Venture - 100% basis			Gold Road Attributable		
Project Name / Category	Tonnes	Grade	Contained Metal	Tonnes	Grade	Contained Metal	
	(Mt)	(g/t Au)	(Moz Au)	(Mt)	(g/t Au)	(Moz Au)	
Gruyere JV Mineral Resources							
Gruyere OP Total	136.99	1.33	5.88	68.49	1.33	2.94	
Measured	19.95	1.08	0.69	9.98	1.08	0.35	
Indicated	93.21	1.37	4.10	46.60	1.37	2.05	
Measured and Indicated	113.16	1.32	4.80	56.58	1.32	2.40	
Inferred	23.83	1.41	1.08	11.92	1.41	0.54	
Golden Highway + YAM14 OP Total	15.51	1.43	0.71	7.76	1.43	0.36	
Measured	0.00	-	0.00	0.00	-	0.00	
Indicated	10.13	1.50	0.49	5.07	1.50	0.24	
Measured and Indicated	10.13	1.50	0.49	5.07	1.50	0.24	
Inferred	5.38	1.30	0.23	2.69	1.30	0.11	
Central Bore UG	0.24	13.05	0.10	0.12	13.05	0.05	
Measured	-	-	-	-	-	-	
Indicated	-	-	-	-	-	-	
Measured and Indicated	-	-	-	-	-	-	
Inferred	0.24	13.05	0.10	0.12	13.05	0.05	
Total Gruyere JV	152.74	1.36	6.69	76.37	1.36	3.34	



GRUYERE UNDERGROUND RESOURCE 31 DECEMBER 2022

	Gold Road Attributable		
Project Name / Category	Tonnes	Grade	Contained Metal
roject Name / Gategory		(g/t Au)	(Moz Au)
Gruyere Underground Mineral Resource – Gold Road Attributable			
Inferred	20.99	1.40	0.95
Total Gruyere Underground	20.99	1.40	0.95



GOLD ROAD 100% YAMARNA RESOURCE TABLE 31 DECEMBER 2022

	Gold Road Attributable		
	Tonnes	Grade	Contained Metal
Project Name / Category	(Mt)	(g/t Au)	(Moz Au)
Renegade	1.86	1.13	0.07
Inferred	1.86	1.13	0.07
Gilmour OP	2.29	2.80	0.21
Measured	-	-	-
Indicated	0.59	6.78	0.13
Measured and Indicated	0.59	6.78	0.13
Inferred	1.70	1.42	0.08
Gilmour UG	0.59	5.14	0.10
Measured	-	-	-
Indicated	0.06	4.17	0.01
Measured and Indicated	0.06	4.17	0.01
Inferred	0.53	5.25	0.09
Smokebush	1.09	2.61	0.09
Inferred	1.09	2.61	0.09
Warbler	0.62	2.14	0.04
Inferred	0.62	2.14	0.04
Total Gold Road 100% Owned	6.45	2.44	0.51
Measured	-	-	-
Indicated	0.65	6.55	0.14
Measured and Indicated	0.65	6.55	0.14
Inferred	5.80	1.98	0.37

Measured9.98Indicated52.32Measured and Indicated62.30	Gold Road Attributable (50% & 100% owned)	103.82	1.44	4.79
Measured and Indicated 62.30	ured	9.98	1.08	0.35
	ated	52.32	1.45	2.43
	ured and Indicated	62.30	1.39	2.78
Inferred 41.52	ed	41.52	1.51	2.02

GJV ORE RESERVE TABLE

31 DECEMBER 2022

	Gruyere Project Joint Venture – 100% Basis			Gold Road Attributable			
Project Name / Category	Tonnes (Mt)	Grade (g/t Au)	Contained Metal (Moz Au)	Tonnes (Mt)	Grade (g/t Au)	Contained Metal (Moz Au)	
Gruyere OP Total	91.82	1.27	3.76	45.91	1.27	1.88	
Proved	19.83	1.06	0.67	9.92	1.06	0.34	
Probable	71.99	1.33	3.08	35.99	1.33	1.54	
Golden Highway Total	6.96	1.29	0.29	3.48	1.29	0.14	
Proved	-	-	-	-	-	-	
Probable	6.96	1.29	0.29	3.48	1.29	0.14	
Total Gruyere JV	98.78	1.27	4.05	49.39	1.27	2.02	
Proved	19.83	1.06	0.67	9.92	1.06	0.34	
Probable	78.95	1.33	3.37	39.47	1.33	1.69	



MINERAL RESOURCE & ORE RESERVE NOTES

Mineral Resource Notes:

- All Mineral Resources are completed in accordance with the JORC Code 2012 Edition
- All figures are rounded to reflect appropriate levels of confidence. Apparent differences may occur due to rounding
- Mineral Resources are inclusive of Ore Reserves. Gruyere Measured category includes Surface Stockpiles (6.25 Mt at 0.72 g/t Au for 0.14 Moz). Mineral Resources depleted for mining
- The Gruyere JV is a 50:50 joint venture between Gold Road and Gruyere Mining Company Pty Ltd, a wholly owned Australian subsidiary of Gold Fields Ltd. Figures are reported on a 100% basis unless otherwise specified, 50% is attributable to Gold Road's 50% attributable Mineral Resource for Gruyere Underground is reported independently of the Gruyere JV
- The Gruyere and Golden Highway (except Orleans) Open Pit Mineral Resources are reported between 0.45 to 0.58 (oxide) and 0.48 to 0.61 (fresh) g/t Au cut-off grade allowing for dilution, processing costs, recovery and haulage to the Gruyere Mill. The Orleans and YAM14 Open Pit Mineral Resources are reported at 0.4 g/t Au cut-off grade and the Renegade, Gilmour, Smokebush and Warbler Mineral Resource are reported at 0.5 g/t Au cut-off grade allowing for processing costs, recovery and haulage to the Gruyere Mill.
- All Open Pit Mineral Resources are constrained within a A\$2,000 per ounce (Gruyere JV) or a A\$2,200 per ounce (Gold Road 100%) optimised pit shell derived from mining, processing and geotechnical parameters from the Golden Highway PFS, the Gruyere FS in progress and current Gruyere JV operational cost data
- The Underground Mineral Resource at Gruyere was evaluated by Gold Road on the same geology model used to estimate the December 2022 Open Pit Mineral Resource. The model was evaluated exclusively below the A\$2,000 per ounce pit optimisation shell utilised to constrain the Open Pit Mineral Resource and is reported as 100% in the Inferred category
- The Underground Mineral Resource at Gruyere is constrained by Mineable Shape Optimiser (MSO) shapes of dimensions consistent with underground mass mining methods. The MSO shapes are optimised at cut-off grades based on benchmarked mining costs, current Gruyere operating costs and processing recoveries at a A\$2,000 per ounce gold price.
- Underground Mineral Resources at Gruyere considered appropriate for potential mass mining exploitation in the Central Zone are constrained within MSO shapes of 25 metre minimum mining width in a transverse orientation and 25 metre sub-level interval, and are optimised to a cut-off grade of 1.0 g/t Au
- Underground Mineral Resources at Gruyere considered appropriate for potential mass mining exploitation in the Northern Zone are constrained within MSO shapes of 5 metre minimum mining width in longitudinal orientation and 25 metre sub-level interval, and are optimised to a cut-off grade of 1.5 g/t Au
- Underground Mineral Resources at Central Bore are constrained by a 1.5 metre minimum stope width that are optimised to a 3.5 g/t Au cut-off reflective of a A\$1,850 per ounce gold price
- Underground Mineral Resources at Gilmour are constrained by an area defined by a 2.0 metre minimum stope width and a 3.0 g/t Au cut-off reflective of a A\$2,200 per ounce gold price
- Underground Mineral Resources are reported with diluted tonnages and grades based on minimum stope widths

Ore Reserve Notes:

- All Ore Reserves are completed in accordance with the 2012 JORC Code Edition
- All figures are rounded to reflect appropriate levels of confidence. Apparent differences may occur due to rounding.
- The Gruyere JV is a 50:50 joint venture between Gold Road and Gruyere Mining Company Pty Limited, a wholly owned Australian subsidiary of Gold Fields Ltd. Figures are reported on a 100% basis unless otherwise specified, 50% is attributable to Gold Road
- Gold Road holds an uncapped 1.5% net smelter return royalty on Gold Fields' share of production from the Gruyere JV once total gold production exceeds 2 million ounces
- The pit design for reporting the Gruyere Ore Reserve is derived from mining, processing and geotechnical parameters as defined by operational studies, PFS level studies completed between 2019 and 2021 and the 2016 FS. The Ore Reserve is reported using the 2021 Mineral Resource model constrained within the pit design (which is derived from a A\$1,575 per ounce optimisation) and with Ore Reserves reported at A\$1,750 per ounce gold price
- The Ore Reserve for the Golden Highway Deposits which include Attila, Argos, Montagne, and Alaric is constrained within a A\$1,750 per ounce mine design derived from mining, processing and geotechnical parameters as defined by 2020 PFS and operational studies
- The Ore Reserve is evaluated using variable cut-off grades (fresh, transitional and oxide respectively): Gruyere 0.55, 0.54, 0.51 g/t Au. Attila 0.69, 0.62, 0.58 g/t Au. Argos 0.64, 0.64, 0.62 g/t Au. Montagne 0.67, 0.60, 0.59 g/t Au. Alaric 0.68, 0.68, 0.66 g/t Au
- Ore block tonnage dilution and mining recovery estimates: Gruyere 4% and 99%. Attila 21% and 99%. Argos 17% and 89%. Montagne 15% and 94%. Alaric 31% and 99%
- Gruyere Proved category includes Surface Stockpiles (6.25 Mt at 0.72 g/t Au for 0.14 Moz). Ore Reserves are depleted for mining

